WHERE THERE IS LIFE... THERE IS HOPE

ANNUAL REPORT 2022

YOUR SUPPORT IN ACTION





Dear Respected Donor,

For many years now, with the support of our donors, LIFE has worked hard to help victims of natural disasters, poverty, and war; 2022 proved to be no different. I am proud to say this year we utilized \$35 million across the globe in our development and relief projects. With my deepest gratitude for your tremendous generosity, I thank you for making this possible.

LIFE has stayed committed to significantly improving healthcare with our Global Health Initiatives and in 2022 we continued to provide essential medical supplies and equipment to hospitals and clinics in underserved areas in places such as Afghanistan, Pakistan, Mali, and the USA. We also helped facilitate numerous communities to obtain clean water by building water wells across 11 countries and by providing water tanks to homes in Gaza. In addition, LIFE offered assistance to underserved communities throughout the world in the form of winter aid, basic home furniture for some who have lost everything, and food assistance. In just one month, LIFE provided 6.5 million meals across 27 countries.

In 2022, we are happy to report we helped 11,000 orphans through our Orphan Sponsorship Program. This long-running, life-changing program has saved these children from a life of total uncertainty and redirecting them to a promising future. With the sincere belief that education is a pathway to a more peaceful and prosperous future, we have continued to invest in global education services across many countries for orphaned or impoverished children. As a part of these initiatives, our Back-to-School programs proved again very successful in 2022, giving these children the tools, they need to attend school. We are so touched by the generosity of our donors who have stepped up to help these innocent children and give them hope for the future.

Our commitment and credibility were recognized this year through the numerous accolades we received, including a 3-Star Charity Navigator Rating and the GuideStar Gold Seal. LIFE was also recognized among the Top 10 U.S. Humanitarian Organizations by Impactful Ninja.

In the coming years, we aim to enhance our humanitarian efforts by expanding refugee support, improving emergency relief responses, and increasing aid to orphans and impoverished children. We will also be focusing on healthcare, sustainable development, and strengthening key partnerships that will broaden our global impact.

With our dedicated staff and your charitable contributions, we have made a significant impact on many lives. Your donations helped to save lives and inspire hope all over the world. We look forward to working with all of our donors and partners in the years to come.

Sincerely, Hany Saqr, M.D., Ph.D. CEO of Life for Relief and Development.



"LIFE BELIEVES IN A WORLD OF COMPASSION WHERE EVERY HUMAN BEING THRIVES. **TRANSFORMING BARRIERS LIKE** POVERTY AND CRISIS INTO **OPPORTUNITIES FOR GROWTH.** EQUALITY, AND A FULFILLING LIFE FOR ALL."




3

OUR PURPOSE:

LIFE is an international humanitarian organization recognized for its dedication to providing essential life-saving aid and promoting human dignity, equality, and sustainable development worldwide. LIFE has established a significant presence in over 55 countries, distributing close to \$600 million in aid since 2004, and will continue to do so with the utmost transparency and efficacy.

OUR PROMISE:

Our work is Empathy in Action, to save lives and ensure humanity thrives through the strategic development of Life for Relief and Development's (LIFE) projects. We aim to alleviate human suffering regardless of race, color, religion, or cultural background, addressing issues like poverty, famine, social and economic turmoil, natural disasters, war, and other catastrophes. LIFE will continue to assist humanity globally through humanitarian services such as food, water, temporary shelter, healthcare, and education.

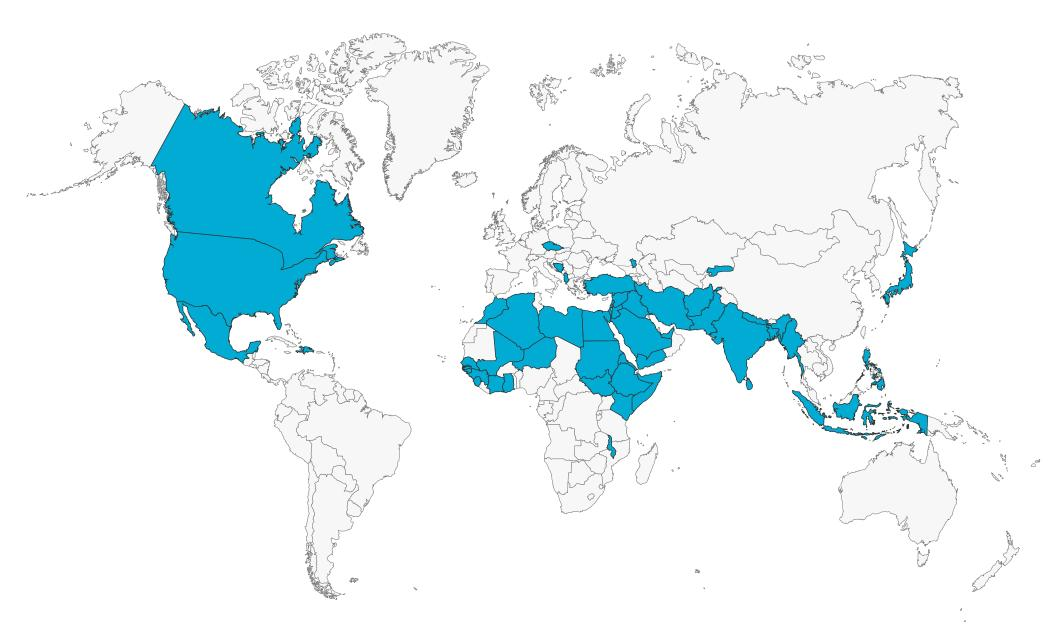


MATERIAL ASSISTANCE

OOD RELIEI

Your generosity makes a difference. \$35 million used to change the world for the better. \$1.46 million in emergency relief was distributed. \$8,462,068 was used to support global health programs. \$2,611,439 utilized in implementing education projects worldwide. \$3.1 million was given to our Orphan Sponsorship program.

\$35 MILLION IN SUPPORT WAS RECEIVED. WHERE WE'VE WORKED



EMERGENCY RESPONSE

In 2022, LIFE's emergency relief efforts were far-reaching and impactful. LIFE provided over \$1.46 million in aid, helping those affected by wars and disasters worldwide through essential supplies including shelter, food, water, and medical care. In Lebanon and Moldova, LIFE dispatched aid worth \$790,784. We also allocated \$672,864 to support earthquake victims in Afghanistan and Indonesia, communities in the Horn of Africa facing drought, areas impacted by wars in Ukraine and Gaza, regions affected by fires in Somaliland and the USA, and countries with severe floods.

OVER \$1.46 MILLION IN EMERGENCY AID DISTRIBUTED.

HEALTH PROGRAMS

In 2022, LIFE dedicated \$8,462,068 towards global health programs. This substantial funding supported hearing aid missions in 5 countries and sent essential medical supplies and equipment to underserved hospitals and clinics in 11 countries. This effort is a critical step in enhancing healthcare services in these regions.

NEARLY \$8.5 MILLION DEDICATED TO GLOBAL HEALTH INITIATIVES.

LIFE INVESTED 2,611,439 MILLION IN GLOBAL EDUCATIONAL PROGRAMS.

Life

BACK-TO-SCHOOL DISTRIBUTION BOSNIA

2022

EDUCATION PROGRAMS

Global access to education was significantly advanced in 2022 through LIFE's \$2,611,439 investment in educational projects globally. Key efforts included book distributions to various educational institutions, scholarships for medical students in the West Bank, and donating classroom furniture in the USA and worldwide. Additionally, we supported the distribution of school uniforms, shoes, and supplies for orphans and underprivileged children. We also contributed to food programs for students in African schools.

9

COMMUNITY DEVELOPMENT

Community centers were built worldwide, fostering social connectivity, and supporting the needs of low-income communities. This initiative provided vital community spaces for social events and various support services. These centers were built in Ghana, Iraq, Palestine, and the USA.

LIFE BUILT COMMUNITY CENTERS GLOBALLY, FOSTERING SOCIAL COHESION AND SUPPORT FOR UNDERSERVED COMMUNITIES.

OUR ORPHAN SPONSORSHIP PROGRAM RECEIVED \$3.1 MILLION, OVER 11,000 ORPHANS ARE NOW SPONSORED.

ORPHAN SPONSORSHIP

The Orphan Sponsorship Program has helped many young lives, providing essential support like food, shelter, education, and healthcare to orphans globally. The program also celebrated Eid with parties, new clothes, gifts, and toys for orphans in 22 countries.

reners

FAMILY ASSISTANCE

In 2022, LIFE's Family Assistance program allocated \$1,252,660 to support families and individuals globally, offering winter aid, food, and household furnishings. This included distributing firewood, winter clothing, and blankets in Afghanistan, Bosnia, Iraq, Jordan, Syria, the USA, and Yemen.
The program also provided extensive food aid to displaced and needy families across Afghanistan, Bangladesh, Bosnia, and several other countries, including in-kind food aid in Sierra Leone and Somalia. Additionally, LIFE helped families in the USA with furniture.

OVER \$1.25 MILLION WAS INVESTED IN LIFE'S FAMILY ASSISTANCE PROGRAM WORLDWIDE.

LIFE CONSTRUCTED 54 WATER WELLS IN SEVERAL COUNTRIES AND INSTALLED WATER TANKS IN 153 HOMES IN GAZA.



WATER/SANITATION PROGRAMS

Recognizing the critical importance of clean water for drinking, hygiene, health, and livestock, LIFE has been actively involved in water infrastructure projects. In recent efforts, we constructed 54 water wells across Afghanistan, Bangladesh, Ghana, Iraq, Mali, Pakistan, Senegal, Sierra Leone, Somalia, Sri Lanka, and Uganda. Additionally, we also installed water tanks in 153 family homes in Gaza.

LIFE SUPPORTED GLOBAL COMMUNITIES BY DISTRIBUTING OVER 6.5 MILLION MEALS IN ONE MONTH.

SEASONAL PROGRAMS

During Ramadan, LIFE distributed over 6.5 million meals and 63,682 Iftar meals across 27 countries, also providing Eid gifts to less fortunate children. For Eid-al-Adha, LIFE brought joy to families, delivering Qurbani/Udhiyah meat to 59,734 families in need in 27 countries. In the Detroit area, LIFE's Thanksgiving initiative included distributing 1,000 turkeys and 300 food boxes for complete dinners and supporting less fortunate families during the holiday season.



FINANCIALS

ASSETS

Current assets	
Cash and cash equivalents	\$ 7,119,954
Pledges receivable, net of allowance	93,246
Prepaid expenses and other	523,529
Inventories (in-kind contributions)	14,400
Total current assets	7.751,129
Property and equipment	
Land	57,750
Building	327,250
Building improvements	456,304
Furniture, fixtures and equipment	72,424
Vehicles	40,855
Total cost	954,583
Less, accumulated depreciation	741,003
Total property and equipment	213,580
Total assets	\$ 7,964,709





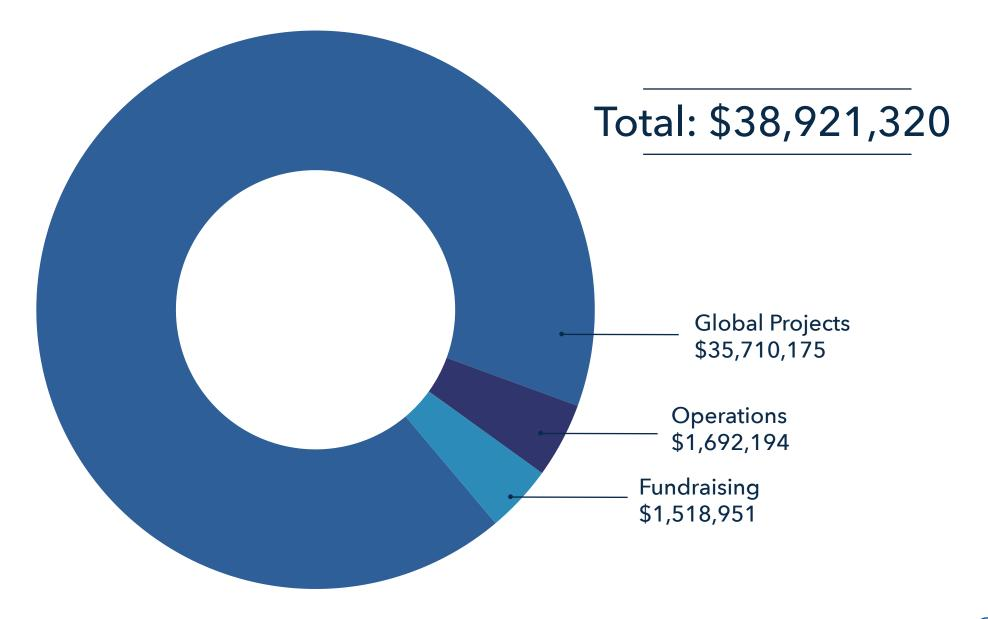
	Without Donor Restrictions	With Donor Restrictions	Total
Support and revenue			
Contributions	\$ 3,757,288	\$ 11,132,342	\$ 14,889,630
In-kind contributions:			
Educational materials		1,181,001	1,181,001
Medicine and medical supplies	-	7,936,836	7,936,836
Food baskets		396,058	396,058
Emergency and disaster relief		790,784	790,784
Furniture and equipment	-	13,569,407	13,569,407
Other income	4,180	-	4,180
Interest income	2,200		2,200
Total support and revenue before releases	3,763,668	35,006,428	38,770,096
Net assets released from restrictions	33,632,895	(33,632,895)	
Total support and revenue	37,396,563	1,373,533	38,770,096
Expenses			
Program services	35,710,175		35,710,175
Management and general	1.692,194	-	1,692,194
Fundraising	1,518,951		1,518,951
Total expenses	38,921,320		38,921,320
Change in net assets	(1,524,757)	1,373,533	(151,224)
Net assets, beginning of year	2,264,868	4,822,401	7,087,269
Net assets, end of year	\$ 740,111	\$ 6,195,934	\$ 6,936,045


ALLOCATION OF EXPENSES

			Program	Services		
	Emergency					
	Health and	_	Disaster			Clean Water
	Safety Program	Educational Program	Relief Program	Orphans Program	Food Basket Programs	Project Program
Payroll Expenses:						
Compensation	\$ 9,697	\$ 113,756	\$ 222,365	\$ 629,682	\$ 24,233	\$ 203,241
Employment taxes and benefits	2,509	29,433	57,535	162,923	6,270	52,586
Total payroll expenses	12,206	143,189	279,900	792,605	30,503	255,827
Other Expenses: In Kind Donations:						
Medicine and medical supplies	7,936,836					
Educational materials	7,730,030	1.205.213				-
Food	-	1,203,213		-	528,999	-
	-	-	-	-	220,777	-
Furniture and equipment			700 704			
Emergency disaster Program Expenses:	-	-	790,784	-		-
Health and safety program expense	525,232					
Medicine and supply expense	10,450					
Education program expense	10,450	1,406,226				-
Emergency disaster program expense		1,400,220	672,864			
	-	-		2 122 000		-
Orphans sponsorship				3,122,999		
Family assistance	-	-		-	-	-
Food baskets					723,661	
Food baskets (Ramadan)	-	-		-	719,694	-
Meat (Udhiyah)		-		-	208,764	
Water and sanitation program expense	-	-	-	-	-	312,935
Community development		-				
Credit card processing and bank fees	1,390	16,303	31,869	90,246	3,473	29,128
Freight	378	4,429	8,657	24,514	943	7,912
Printing	5,163	60,567	118,395	335,265	75,723	108,212
Field office expenses	2,830	33,200	64,898	183,773	7,073	59,316
Software fees	929	10,893	21,293	60,296	2,321	19,462
Expenses Including Management						
and General						
Insurance						
Professional fees						
Rent	185	2,168	4,239	12,003	462	3,874
Repairs and maintenance	-	-		-	-	-
Telephone and internet	125	1,471	2,876	8,145	313	2,629
Utilities	-					
Office expense and license fees	-	-	-	-	-	-
Media and communications						
Bad debt expense						
Depreciation	-	-		-		-
Postage and delivery fees				-		
Travel	28	334	652	1.847	71	596
Fundraising Expenses:						
Fundraising event expenses	-	-		-		-
Marketing material		-			-	-
Total functional expenses	\$ 8,495,752	\$ 2,883,993	\$ 1,996,427	\$ 4,631,693	\$ 2,302,000	\$ 799,891

	Program Services			Supportin			
	Community Development Programs	A	Family sistance rograms	Total Program Services	Management and General	Fundraising	Total Functional Expenses
Payroll Expenses:	Sector Sector		and	Second Second	Same and south	The summer	-
Compensation	\$ 11.486	\$	6,999	\$ 1.221.459	\$ 508,943	\$ 305,366	\$ 2.035,768
Employment taxes and benefits	2,972		1,811	316,039	131,683	79,010	526,732
Total payroll expenses	14,458		8,810	1,537,498	640,626	384,376	2,562,500
Other Expenses:							
In Kind Donations:							
Medicine and medical supplies				7,936,836			7,936,836
Educational materials			+	1.205,213	+	+	1.205,213
Food				528,999			528,999
Furniture and equipment	13,569,407			13,569,407			13,569,407
Emergency disaster	*******		1	790,784			790,784
Program Expenses:				A LOUY BAR			110,105
Health and safety program expense				525,232	-		525,232
Medicine and supply expense				10.450			10.450
Education program expense				1.406,226		-	1,406,226
			- 5			1	
Emergency disaster program expense			+.	672,864	-	-	672,864
Orphans sponsorship			5	3,122,999		5	3,122,99
Family assistance			546,993	546.993	+	7	546.99
Food baskets			±.	723,661			723,661
Food baskets (Ramadan)	+		+:	719.694	÷.	+	719,694
Meat (Udhiyah)			÷.	208,764			208,76
Water and sanitation program expense			÷.	312,935		÷	312,93
Community development	439,729			439,729		2	439,72
Credit card processing and bank fees	1,646		1,003	175,058		+	175,05
Freight	447		272	47,552	+:		47,55
Printing	6.115		3,727	713.167	252,462	260,283	1.225.913
Field office expenses	3.352		2.043	356,485		1	356,485
Software lees	1,100		670	116.964			116,964
Expenses Including Management	4,450			110,704			110,100
and General							
					20.700		
Insurance			*.)	5	28,792		28,792
Professional fees	1000		- 1925		266,057	1000	266.057
Rent	219		133	23.283		23,284	46,563
Repairs and maintenance				- secold	44,549		44,549
Telephone and internet	149		91	15,799	15,799	5	31,598
Utilities			+		35.019	+	35,019
Office expense and license fees	1				83,334		83,334
Media and communications			+3		93,254	26,696	119,950
Bad debt expense					77.006		77.000
Depreciation			+		18,604		18,604
Postage and delivery fees	4		+		128,687	4,817	133,504
Travel	34		21	3,583	8,005	91,185	102,775
Fundralsing Expenses:			2.2				
Fundraising event expenses					+	583,541	583,541
Marketing material			+ .	· · ·		144,789	144,769

A SUBSTANTIAL 92% OF THE RECEIVED SUPPORT WAS DEVOTED TO OUR GLOBAL PROJECTS, WE CHANNELED RESOURCES WITH PRECISION TO DIRECTLY BENEFIT THOSE WE SERVE.





WITH GRATITUDE

Looking back on 2022, we see our generous supporters, partners, and global team. We are so grateful to everyone who has made and continues to make our projects a success. Throughout the past 30 years, LIFE has touched so many lives through our global programs, distributing close to \$600 million in aid and development. Thank you for making our work and its impact possible, being by our side, and helping us finish 2022 strong. We have the highest hopes for 2023. With the help of our incredible community of generous donors, we will continue our work, expanding our outreach and deepening our impact in critical areas such as emergency aid, education, healthcare, and community development. Together, we will strive to uplift and empower even more lives around the world.